Nematicidal Performance of *Ipomoea carnea* and *Pluchea dioscoridis* Extracts towards *Tylenchulus semipenetrans* and their Possible Application in Nematode Management on Washington Navel Oranges

Amr A. El-Sherbiny

Agricultural Research Center, Plant Pathology Research Institute, Plant Nematology Research Department, Plant Protection Research Station, Integrated Protection Laboratory, Sabahiya, Alexandria, Egypt

Corresponding author email: amr_elsherbiny_68@yahoo.com

Received: 11 December 2024

Revised:26 December 2024

Accepted: 28 December 2024

ABSTRACT

Crude methanolic shoot extracts of the perennial weeds, Ipomoea carnea and Pluchea dioscoridis were tested for their nematicidal activity towards second stage juveniles (J_2s) of the citrus nematode, Tylenchulus semipenetrans under laboratory conditions. All extracts at the concentrations 100, 250, 500, 1000 and 2000 mg/L significantly suppressed J_{2s} viability causing mortality ranged from 13.82 to 100% as compared to check and blank treatments. Mortality (%) of J_{28} was linearly increased with increasing concentrations of plant extracts. Extract of P. dioscoridis ($LC_{50} = 249 \text{ mg/L}$) appeared to be stronger than I. carnea ($LC_{50} = 345 \text{ mg/L}$). Results of GC-MS analysis of I. carnea and P. dioscoridis extracts revealed the presence of 33 and 36 different chemical compounds, respectively. The most prevalent compounds present in I. carnea extract were Cyclopentane, 1-acetyl-1,2 epoxy, 2-Octenal, (E) and Thymol, whereas Ethanone, 1-(2-methylcyclopropyl)-, Cholestan-3-ol, 2-methylene-, (3á,5à)-, cis-5,8,11,14,17-Eicosapentaenoic acid and Undecanoic acid were the most occurred in P. dioscoridis extract. Soil application with I. carnea and P. dioscoridis extracts alone at their LC₉₅ values (1637, 1340 mg/L, respectively) and in their combination at half LC95 values of each (819 and 670 mg/L for I. carnea and P. dioscoridis, respectively) and with the chemical nematicide Oxamyl 24% SL at the recommended dose (3 L/feddan) significantly reduced final population densities (Pf) and reproduction factor (Rf) of T. semipenetrans during two subsequent growing seasons (March-September, 2023 and 2024) on Washington Navel orange trees growing in an orchard at Rosetta province, Behera governorate. Oxamyl 24% SL achieved a valuable reduction of Pf reached to 84.07% and 81.08% for the 1st and 2nd seasons, respectively, whereas extracts of *I. carnea, P. dioscoridis* and their combination provided considerable reduction levels of nematode Pf ranged between 79.03-86.48% and 75.64-84.01% for the 1st and 2nd seasons, respectively. It is worthy to note that Co-toxicity factor of the combination of the two extracts recorded the values (-10.2 and -11.87) for the 1st and 2nd seasons, respectively that means there is an additive effect between each other. All extracts alone and their combination appeared to be effective as Oxamyl 24% SL recording a considerable relative nematicidal efficacy (%) ranged from 93.3 to 103.6% of the chemical nematicide. This finding introduced these extracts as promising natural alternatives to Oxamyl that hope to be environmentally safe in the future.

Keywords: citrus nematode, orange, plant extracts, perennial weeds, *Ipomoea carnea*, *Pluchea dioscoridis*, GC-MS, phytochemical composition, nematode management.

INTRODUCTION

Orange, *Citrus sinensis* (L.) Osbeck (family Rutaceae) is one of the most important popular fruit in the horticultural industry to the farmers. Orange fruits are rich source of vitamin C, essential minerals, flavonoids, organic acids and volatile oils. Their nutritional and health

benefits including anti-carcinogenic, cardiovascular & hyperglycemia properties, antioxidant, anti-inflammatory, antiallergic, analgesic, anti-anxiety, antidepressant, antiallergic and antimicrobial activities were reviewed by Abobatta (2019). Egypt is ranked the 5th category among the 10 top oranges producing countries providing 8% (3.7 Million tons in 2023/2024) of the total global oranges production (USDA, 2024).

The citrus nematode (Tylenchulus semipenetrans Cobb) is considered one of the most damaging soil pests causing the slow decline disease in orange orchards in Egypt and worldwide resulting in potential fruit yield losses and should be subjected to management (Abd-Elgawad et al., 2016). However, many chemical nematicides achieved good levels of nematode control, but concerns of their wrong application and accumulated residuals in soil and fruit tissues encouraged many nematologists to study other non-chemical methods hope to be more safe. Therefore, numerous research works focused on the isolation and identification of new active compounds derived from plants toxic to nematodes (Desaeger et al., 2020). Plant extracts offer many biochemical substances that are classified as secondary metabolites (including alkaloids, flavonoids, tannins, saponins, glycosides, essential oils, polyphenols, monoterpenoids, diterpenoids, pentacyclic triterpenoids, sesquiterpenes, steroids. glucosinolates, isothiocyanates and fatty acids) that found to be toxic to nematodes. These phytochemical constituents occurred in tissues of many plant species showed considerable and promising nematicidal activities that may have proposed as relatively safe alternatives to the use of synthetic nematicides (Chitwood, 2002; Zhang et al., 2012; Renčo et al., 2014; Chen & Song, 2021 and Mwamula et al., 2022).

Pink morning glory, *Ipomoea carnea* Jacq. (family: Convolvulaceae) and marsh fleabane, *Pluchea dioscoridis* (L.) DC. (family: Asteraceae) are common perennial shrubby weeds naturally grown along river beds, banks and field canals in Egypt (Täckholm, 1974). *I. carnea* is rich in fatty acids, essential oils, phenolics, flavonoids, tannins, glycosides and alkaloids (Shaltout et al., 2006; Adsul et al., 2009 and Sadek, 2015). Many valuable pharmacological and medicinal properties of *I. carnea* and its extract were reviewed by Nusrat et al. (2014) and Kunal et al. (2021). These extracts provide antioxidant, immuno-modulatory effect, antidiabetic, anti-cancer, hepatoprotective, cardiovascular, sedative, anxiolytic, glycosidase inhibitory, anticonvulsant, peroxide production and wound healing potentials. Moreover, extracts of *I. carnea* exhibit diverse biological effects including antibacterial (Filho et al., 2022), antifungal (Kamal et al., 2017), antiviral (Vats et al., 2020), insecticidal (Nassar et al., 2018), anthelmintic (Dhembare and Kakad, 2015), and mosquitocidal (Adsul et al., 2022) activities.

Similarly, Pluchea dioscoridis (earlier Conyza dioscoridis) is traditionally used in the folk medicine for treatment of certain human diseases (Awaad et al., 2011, Zain et al., 2012 and Zalabani et al., 2013). Previous phytochemical studies had shown that *Conyza* plants are source of many bioactive constituents such as essential oils, terpenoids, phenolic acids, flavonoids, tannins, saponins, glycosides, steroids and alkaloids that provide a wide range of therapeutic and biological activities including antioxidant, anti-inflammatory, antitumor, analgesic, wound healing, allopathic, antidiabetic, anticonvulsant, anti-amnesic, antiplasmodial, antimicrobial, antiviral and insecticidal effects and these activities are attributed to these bioactive constituents (Opiyo, 2023). The volatile constituents of P. dioscoridis had promising antimicrobial activity towards certain species of bacteria and fungi (El-Hamouly & Ibrahim, 2003 and Karray et al., 2020). Great control level of the root-knot nematode, Meloidogyne incognita was achieved by P. dioscoridis when applied as soil amendment of its shoot powder on sugar beet (El-Nagdi and Abd El Fattah, 2011) and on tomato plants (El-Sherbiny and El-Saedy, 2017). Also, soil amendment with shoot powder of *I. carnea* significantly managed *M*. incognita infection on tomato plants (El-Sherbiny and El-Saedy, 2017). Recently, phytochemical constituents of *I. carnea* leaf extract revealed a potential nematicidal activity

Based on the considerable biological activities of the above mentioned weed species, the present study is focused on investigation of their nematicidal performance against *T*. *semipenetrans* under laboratory conditions and conducting further trials to study their relative nematicidal efficacies as compared to the chemical nematicide Oxamyl 24% SL on Washington Navel orange trees under orchard conditions.

MATERIALS AND METHODS

The current investigation was carried out to study the nematicidal efficacy of different concentrations of crude methanolic extracts of *Ipomoea carnea* and *Pluchea dioscoridis* towards the second stage juveniles (J₂s) of citrus nematode (*Tylenchulus semipenetrans*) under laboratory conditions and furtherly evaluate their nematicidal efficacy, comparing to the recommended chemical nematicide Oxamyl 24% SL in the nematode management on Washington Navel orange trees during two consecutive seasons (March - September, 2023 and 2024).

Plants collection and extraction

Ariel parts of *I. carnea* and *P. dioscoridis* (Fig. 1) including leaves, flowers and/or fruits were freshly collected in the early morning from Abis village, Alexandria during July-August, 2022 and traditionally identified according to Täckholm (1974) and their recent scientific genus, species and family names were provided from updated literature reviews. Weeds were left to air drying in a shade place for 10-15 days and following the full dryness, shoots were coarsely ground in a home mill and a weight (1 kg) of each plant powder was extracted three times in 10 litters of methanol in 2 L Erlenmeyer flasks under laboratory temperature ($25 \pm 2^{\circ}$ C) and dark conditions, then mixed in a home blender, filtered through a muslin layer followed by filtration by WhatmanTM grade 1 qualitative filter papers. The filtrate was exposed to the rotary evaporator (RE-111 Buchi Rotavapor and B-461 Water Bath, Artisan Technology Group[®], USA) to remove the solvent below 40°C. The yielded dark green plant extracted pastes that had aromatic odor and sticky texture (203.5 and 215.7 g for *I. carnea* and *P. dioscoridis*, respectively) were carefully collected and placed in amber glass bottles and kept in the refrigerator (4-5°C) till carrying out laboratory tests and soil application.



Figure 1: An overview of the studied perennial weeds *Ipomoea carnea* (left) and *Pluchea dioscoridis* (right) naturally growing in Abis village, Alexandria.

Mass Spectrum Gas Chromatography (GC-MS)

Crude extracted plant pastes (approximately 0.2g, each) were sent to the High Institute of Public Health, Alexandria University for analysis their chemical compositions using Gas Chromatography Mass Spectroscopy (GC-MS). Their phytochemical constituents were identified using a Trace 1300 GC Ultra/Mass Spectrophotometer ISQ QD (Thermo Scientific) instrument, X-calibur 2.2 software (Thermo X-calibur) under the optimized conditions illustrated in Table (1).

| - | |
|-------------------------------------|--|
| Solvent type | Methanol |
| Carrier gas | Helium (average velocity 39 cm/s) |
| Flow rate | 1 mL/min |
| Run time | 51.41 min |
| Column type | TG-5MS Zebron capillary column (length 30 cm \times 0.25 mm |
| Column type | ID, 0.25 µm film thickness; Thermo. |
| | held at 70°C for 1 min then increased from 70°C to 100°C for 1 |
| The temperature program of the oven | min (5°C/min), 100-220°C for 2 min (7°C/min), 220-280°C for |
| | 2 min (20°C/min) and 280-300°C (20°C/min) for 3 min. |
| Injector temperature | 275°C |
| Sample volume | 1 μL |
| Injection type | Split |
| Split ratio | 10:1 |
| Electron impact ionization (EI) | 70 electron volts |
| Scanning range | 50-600 m/zat five scans per second |
| MS libraries | NIST database |
| | |

Table 1: Optimized conditions of GC-MS analysis of studied plant extracts.

Bioassay

A weight (0.5 g) of each plant paste was separately dissolved in 1 ml of a mixture of Dimethyl sulfoxide, Acetone and Tween-80 (1:3:2) in glass vials ca. 10 ml (Wiranto et al., 2009). DAT is an abbreviated name of the above mixture. The tested plant extracts were subjected to study their nematicidal potential towards the second stage juveniles (J_{2S}) of citrus nematode at the desired concentrations 100, 250, 500, 1000 and 2000 mg/L. Double folds of the desired concentrations (200, 500, 1000, 2000 and 4000 mg/L) of each plant extract were processed by dissolving appropriate volumes of the above mixtures up to 10 ml distilled water to prepare the stock solutions

Second stage juveniles (J₂s) of *T. semipenetrans* were extracted from soil samples that were collected from a nematode-infested orange orchard located at Rosetta province, Behera governorate using a combination of Cobb's sieving and centrifugal sugar floatation techniques (Ayoub, 1980). Extracted nematode J₂s were carefully washed by a gentle stream of tap water to remove sugar residuals, followed by Baermann tray technique (Hooper et al., 2005) for 24 hr in order to maintain the motile J₂s only, and then were collected in 50 ml distilled water. One ml of the active nematode J₂s suspension (containing approximately 600 J₂ in distilled water) were poured into the test glass vials (ca. 10 ml) over 1 ml of double fold of each desired concentration to optimize the studied ones. Juveniles in distilled water and those in DAT mixture were served as check and blank treatments, respectively. All test vials were replicated four times and kept in a clean dark place under laboratory temperature (25°C ±2). Three days later, alive and dead J₂s were microscopically counted and viability of J₂s was examined in all test vials. An aqueous solution (0.062-0.50%) of potassium permanganate was served to stain dead J₂s according to Jatala (1975). Mortality percentages were calculated and corrected using Abbott' formula (Abbott, 1925). The corrected mortality percentages of each plant extract were

subjected to the Probit analysis to obtain their LC_{50} and LC_{95} values according to Finney (1971).

Orchard experiments

Mature (17-18 years old) and nearly uniform Washington Navel orange trees (Citrus sinensis (L.) Osbeck) growing in a private orchard located at Rosetta province, Behera governorate were randomly selected and labeled for carrying out this study. Physical and chemical properties of the experimental soil and irrigation water (flood system) of the orchard were illustrated in Table 2. Trees were spaced at 4 x 4 m apart (250 trees/feddan) and they received their cultural practices according to recommendations of the Egyptian ministry of agriculture. Orchard experiments were carried out during the subsequent growing seasons (March -September, 2023) and (March - September, 2024) to evaluate the relative nematicidal potential of crude methanolic shoot extracts of I. carnea and P. dioscoridis at their LC95 values and their combination at half LC₉₅ values of each, comparing to the chemical nematicide Oxamyl 24% SL applied at the recommended dose (3 L/feddan) in the management of *T. semipenetrans*. Weed extracts were prepared for soil application by dissolving the appropriate amounts of crude extracted pastes (adjusted to the studied LC95 values) in 4 ml of DAT mixture poured in glass vials (ca. 20 ml), then added up to 4 L water poured in clean plastic bottles (ca. 6 L) and well manually shacked for about 2 min in order to allow pastes to mix properly prior to soil drenching with a proposed dose (4 L/tree).

| Soil properties | Water properties |
|--|--------------------------------|
| Particle size distribution: | pH = 7.07 |
| Sand 93%, Silt 1 % and Clay 6 % (Textural class: Sandy soil) | $EC = 0.429 \text{ ds m}^{-1}$ |
| pH = 8.26 | |
| Electrical conductivity (EC) = 0.918 ds m^{-1} | |
| Field capacity $(FC) = 16.67\%$ | |
| Available water $(AW) = 12.50\%$ | |
| Exchangeable cations (meq L ⁻¹): | |
| Ca^{2+} (1.925), Mg^{2+} (4.125), Na^{+} (3.135), K^{+} (0.495) | |
| Exchangeable anions (meq L ⁻¹): | |
| CO ₃ (0), HCO ₃ (0.495), Cl (2.75), SO ₄ (5.955). | |
| Permanent Wilting Point (PWP) $= 0.17$ | |
| Sodium Adsorption Ratio $(SAR) = 1.80$ | |
| Exchangeable Sodium Percentage (ESP) $= 1.38$ | |
| $CaCO_3 = 0.17$ | |

Table 2: Some physical and chemical properties of the experimental soil and irrigation water.

In general, trees were subjected to the following treatments:

- Check (untreated trees).
- Blank (trees treated with the volume of DAT mixture that was used in dissolving crude pastes and formulating plant extracts (4 ml added up to 4 L water/tree).
- The chemical nematicide, Oxamyl 24% SL was applied at 12 ml added up to 4 L water/tree (equivalent to the recommended dose 3 L/feddan).
- Ipomoea carnea extract was applied at 1637 mg/L.
- Pluchea dioscoridis extract was applied at 1340 mg/L.
- A combination of *I. carnea* at 819 mg/L + *P. dioscoridis* at 670 mg/L.

Soil drenching with Oxamyl 24% SL was applied once, while weed extracts and blank were applied twice (the 1st drench was at the beginning of the season and the 2nd one was three

months later). All treatments were applied in the early morning in order to maintain nematicidal efficacy of Oxamyl 24% SL and to avoid breakdown of the active phytochemical constituents of weed extracts. Soil application with all treatments was done following regular irrigation time by 2 days to prevent possible leaching of extracts or the chemical nematicide. According to Snedecor and Cochran (1990), the experimental treatments were organized in a randomized complete block design (RCBD) and each treatment was replicated five times (30 trees were selected for each season). At the beginnings and the endings of each season, soil and root samples of all trees were collected according to Barker (1985). Five sub-samples were collected from 10-30 cm depth of each tree to form composite sample (approximately 2 kg), which were thoroughly mixed and a representative weight (400 g) was subjected to nematode extraction according to Ayoub (1980).

Roots associated with each soil sample were gently washed with tap water to discard soil particles and about 10 g per tree were cut into 1 cm long segments and then gently macerated in 200 ml tap water using a home blender for 1-2 minutes to extract attached adult females and other developmental stages of nematode from root surface (Southey, 1970). Initial and final population densities of nematode (Pi and Pf, respectively) including population of active J_{2S} / kg soil + number of the attached adult females and other developmental stages of nematode per 10 g fresh root, were recorded and the nematode reproduction factor (Rf) was calculated according to the formula: Rf = Pf ÷ Pi (Oostenbrink, 1966).

Reduction percentages (R%) of nematode Pf were determined and calculated using the formula proposed by Mulla et al. (1971) as the following:

$$R(\%) = 100 - \left[\left(\frac{C1}{T1} \right) x \left(\frac{T2}{C2} \right) \right] x \ 100$$

where: C_1 = nematode density in control before application.

 C_2 = nematode density in control after application.

 T_1 = nematode density in treatment before application.

 T_2 = nematode density in treatment after application.

Finally, reduction percentages of all treatments were corrected to the blank treatment using adapted Abbott's formula (Abbott, 1925), relative nematicide efficacy (RNE %) of all plant extracts and their combination to the chemical nematicide Oxamyl 24% SL, and Co-Toxicity factor of the combination of the two extracts were calculated according to the following formulas:

Corrected reduction (%) to blank =
$$\left(\frac{R\% \text{ of treatment} - R\% \text{ of blank}}{100 - R\% \text{ of blank}}\right) X 100$$

RNE (%) = $\left[1 - \left(\frac{R\% \text{ of nematicide} - R\% \text{ of plant extract}}{R\% \text{ of nematicide}}\right)\right] x 100$
Co - Toxicity factor = $\left(\frac{\text{Observed effect (\%)} - \text{Expected effect (\%)}}{\text{Expected effect (\%)}}\right) X 100$

Expected effect (%) is calculated using Limpel's formula according to Richer, 1987 as follows:

$$\mathbf{E} = (\mathbf{X} + \mathbf{Y}) - \left(\frac{\mathbf{X}\mathbf{Y}}{100}\right)$$

Egypt. J. Agronematol., Vol. 23, No.2 (2024)

where:

E = the expected additive effect of the combination of the two extracts.

- X = the observed effect due to the extract 1 alone.
- Y = the observed effect due to the extract 2 alone.

Co-Toxicity factor was served to classify results into three different categories. A positive factor (+20 or more) means synergism, a negative factor (-20 or less) is considered antagonism, and the intermediate values between (-20 and +20) indicated that the combination had an additive effect between each other (Mansour et al., 1966).

Data collection and statistical analysis

Analysis of variance (ANOVA) of the obtained results from the bioassay and those given from orchard experiments were statistically analyzed and differences between treatments were performed according to LSD values at the 0.05% level of probability using SAS software (SAS, 1997).

RESULTS AND DISCUSSION

Results of the bioassays revealed that all the studied concentrations of all weed extracts were significantly (P=0.05) suppressed J_{2s} viability causing mortality percentages ranged between 13.82 and 100% as compared to check and blank treatments. Generally, extract of P. dioscoridis (LC₅₀ = 249 mg/L) appeared to be stronger than I. carnea (LC₅₀ = 345 mg/L) in killing nematode (Table 3). Mortality (%) of J₂s was characterized as dead juveniles that had erected body shape as compared to the alive ones that had curved body shape (Fig. 2) and it linearly (P = 0.0001) increased with increasing the concentrations of the weed extracts (Fig. 3). Nematicidal properties of *I. carnea* and *P. dioscoridis* were previously reported on the rootknot nematode, *M. incognita* by some authors (El-Nagdi and Abd El Fattah, 2011; El-Sherbiny & El-Saedy, 2017; Abdullah et al., 2023). Thus, nematicidal activity of these weed extracts was confirmed on the citrus nematode in the present study. It was noticed that blank treatment that contained a mixture of Dimethyl sulfoxide, Acetone and Tween-80 (1:3:2) at low concentration (4 ml/ 4 L water) gave low and not significant reduction of nematode Pf comparing to the untreated check trees reached to 5.16% (Table 4) and 6.02% (Table 5) for the 1st and 2nd seasons, respectively. This observation confirmed that the nematicidal performance of these weed extracts is definitely attributed to their chemical constituents.

Data of soil application with weed extracts alone and in their combination on the orange trees under orchard conditions showed that all treatments significantly (P=0.05) reduced final populations (Pf) and reproduction factor (Rf) of nematode as compared to those recorded in check and blank treatments along the two experimental seasons (Tables 4&5). The chemical nematicide Oxamyl 24% SL achieved a valuable reduction of Pf reached to 84.07% and 81.08% for the 1st and 2nd seasons, respectively, whereas extract of I. carnea, P. dioscoridis and their combination provided considerable reduction levels ranged between 79.03-86.48% and 75.64-84.01% for the 1st (Table 4) and the 2nd seasons (Table 5), respectively. It was clearly that all extracts and their combination appeared to be effective as Oxamyl 24% SL recording promising RNE % ranged from 93.3 to 103.6% of the chemical nematicide. Fortunately, these findings are very similar to those reported by other authors during their studies on phytochemical management of root-knot nematodes on some plant hosts using certain plant species and seaweeds that applied as soil amendments (Ibrahim & Ibrahim, 2000; El-Sherbiny & El-Saedy, 2017). Co-toxicity factor of the two extracts combination recorded the values -10.2 (Table 4) and -11.87 (Table 5) for the 1st and 2nd seasons, respectively and that means there is an additive effect between each other.

Table 3: Corrected mortality (%)* of second stage juveniles (J₂s) of *Tylenchulus semipenetrans* exposed for 72 hr to different concentrations of crude methanolic shoot extracts of the perennial weeds *Ipomoea carnea* and *Pluchea dioscoridis* under laboratory conditions ($25 \pm 2^{\circ}$ C).

| Plant extract (E) | Control (distilled | ControlBlank(distilled(DATwater)mixture) | Concentration (C) at mg/L | | | Overall | mean LC ₅₀ | Fiducial limits | LC ₉₅ | Fiducial limits | Slope | Chi | | |
|----------------------|-----------------------|--|---------------------------|--------------------|--------------------|--------------------|-----------------------|--------------------|------------------|-----------------|--------|-------------|---------------------|--------|
| | | | 100 | 250 | 500 | 1000 | 2000 | (E) | (mg/L) | (mg/L) | (mg/L) | (mg/L) | Stope | square |
| Ipomoea carnea | 2.58 ^k | 10.96 ^j | 13.82 ⁱ | 35.04 ^g | 55.81 ^e | 88.14 ^c | 100 ^a | 43.76 ^B | 345 | 303-393 | 1637 | 1283-2091 | 2.433 ±3.38-02 | 9.56 |
| Pluchea dioscoridis | 2.30 | 10.90 | 21.89 ^h | 49.87 ^f | 67.69 ^d | 92.54 ^b | 100 ^a | 49.36 ^A | 249 | 215-288 | 1340 | 1036 - 1737 | 2.249 ± 3.30402 | 6.07 |
| Overall mean (C) | 2.58 ^G | 10.96 ^F | 17.86 ^E | 42.45 ^D | 61.75 ^C | 90.34 ^B | 100 ^A | | | | | | | |

Data are means of four replicates.

 J_{2} s mortality (%) = (No. dead juveniles ÷ total No. juveniles) x 100.

* J₂s mortality (%) was corrected using Abbott's formula (Abbott, 1925), where distilled water and blank were served as checks.

Percentages of J_{2s} mortality within a column/row superscripted by the same small or capital letter are not significantly different at P = 0.05.

LC₅₀ and LC₉₅ values were obtained from the Probit analysis (Finney, 1971).

LSD values of E, C and EC were 1.84, 3.44 and 2.31, respectively.




Figure 2: Dead second stage juveniles (right) of *Tylenchulus semipenetrans* exposed to crude methanolic extracts of *Ipomoea carnea* or *Pluchea dioscoridis* at 2000 mg/L for 72 hr versus check alive ones (left).

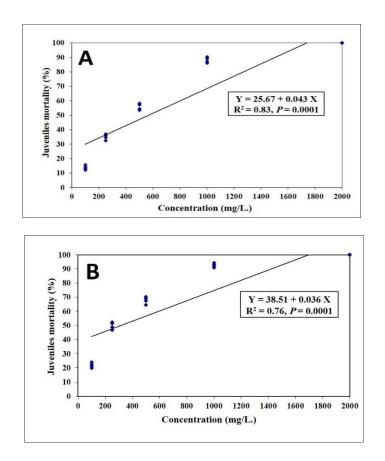


Figure 3: Linear regression models of juveniles mortality (%) of *Tylenchulus semipenetrans* caused by different concentrations of crude methanolic shoot extracts of *Ipomoea carnea* (A) and *Pluchea dioscoridis* (B) after 72 hr exposure time.

Table 4: Effect of soil application of *Ipomoea carnea* and *Pluchea dioscoridis* extracts at their LC₉₅ values and their combination at half LC₉₅ values of each, as compared to Oxamyl 24% SL for managing *Tylenchulus semipenetrans* on Washington Navel orange trees under orchard conditions during the 1st season (March - September, 2023).

| Treatment | $Pi \pm SD$ | Pf | Reduction (%)* | Rf | RNE (%) | Co- Toxicity Factor |
|---|------------------|--------------------|----------------|--------------------|------------|-------------------------------|
| Untreated check (control) | 14154 ± 1683 | 45686 ^a | - | 3.24 ^a | - | |
| Blank | 13937 ± 1482 | 43330ª | 5.16 | 3.12ª | - | |
| Oxamyl 24% SL (3 L/feddan) | 13258 ± 2124 | 6468 ^{bc} | 84.07 | 0.49° | - | |
| Ipomoea carnea at 1637 mg/L | 14569 ± 2065 | 9353 ^b | 79.03 | 0.64 ^b | 94.0 | |
| Pluchea dioscoridis at 1340 mg/L | 12748 ± 1785 | 6885 ^{bc} | 82.36 | 0.54 ^{bc} | 98.0 | |
| <i>I. carnea</i> at 819 mg/L + <i>P. dioscoridis</i> at 670 mg/L | 14435 ± 2122 | 5972° | 86.48 | 0.42 ^c | 102.9 | -10.2 (additive effect) |
| LSD at $P = 0.5$ | | 3204 | | 0.1449 | | |

Data are means of five replicates. Values within a column superscripted by the same letter(S) are not significantly different. Pi (initial population) and Pf (final population) of nematode J_{2S} in kg soil + No. attached adult females and other developmental stages of nematode per 10 g fresh root. Rf (Reproduction factor) = Pf \div Pi.

* Reduction (%) of nematode Pf was corrected to the check treatment using Mulla's formula, followed by correction to the blank treatment using adapted Abbott's formula.

RNE (%) = Relative Nematicidal Efficacy (%) of the plant extract to Oxamyl 24% SL.

Table 5: Effect of soil application of *Ipomoea carnea* and *Pluchea dioscoridis* extracts at their LC₉₅ values and their combination at half LC₉₅ values of each, as compared to Oxamyl 24% SL for managing *Tylenchulus semipenetrans* on Washington Navel orange trees under orchard conditions during the 2^{nd} season (March - September, 2024).

| Treatment | $Pi \pm SD$ | Pf | Reduction (%)* | Rf | RNE (%) | Co- Toxicity factor |
|---|------------------|-------------------|----------------|-------------------|------------|--------------------------------|
| Untreated check (control) | 12055 ± 1690 | 42422ª | - | 3.53ª | - | |
| Blank | 11610 ± 1607 | 39867ª | 6.02 | 3.46 ^a | - | |
| Oxamyl 24% SL (3 L/feddan) | 10948 ± 1823 | 6851 ^b | 81.08 | 0.63° | - | |
| Ipomoea carnea at 1637 mg/L | 11782 ± 2385 | 9492 ^b | 75.64 | 0.82 ^b | 93.3 | |
| Pluchea dioscoridis at 1340 mg/L | 10558 ± 1890 | 6711 ^b | 80.78 | 0.64 ^c | 99.6 | |
| <i>I. carnea</i> at 819 mg/L + <i>P. dioscoridis</i> at 670 mg/L | 11671 ± 1974 | 6171 ^b | 84.01 | 0.53° | 103.6 | -11.87 (additive effect) |
| LSD at $P = 0.5$ | | 3785 | | 0.1765 | | |

Data are means of five replicates. Values within a column superscripted by the same letter(S) are not significantly different. Pi (initial population) and Pf (final population) of nematode J_{2S} in kg soil + No. attached adult females and other developmental stages of nematode per 10 g fresh root. Rf (Reproduction factor) = Pf \div Pi.

* Reduction (%) of nematode Pf was corrected to the check treatment using Mulla's formula, followed by correction to the blank treatment using adapted Abbott's formula.

RNE (%) = Relative Nematicidal Efficacy (%) of the plant extract to Oxamyl 24% SL.

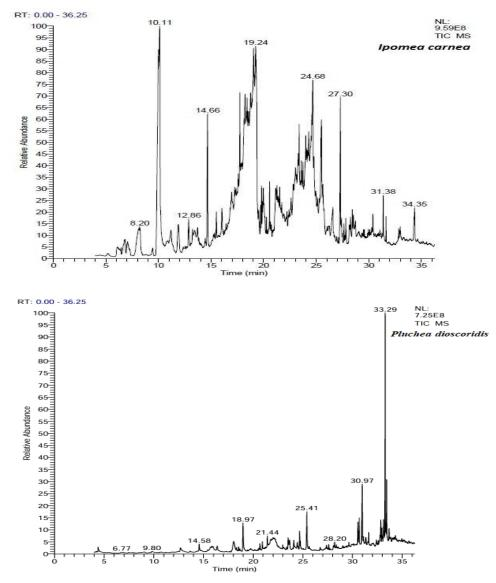


Figure 4: GC-MS chromatograms of crude methanolic shoot extracts of *Ipomoea carnea* and *Pluchea dioscoridis*.

Results of GC-MS analysis of *I. carnea* extract (Fig. 4) revealed the presence of 33 chemical compounds (Table 6). It was appeared that they were similar to those given by several authors (Kar et al., 2018; Abd-ElGawad et al., 2022; Elhefni et al., 2023; Javaid et al., 2023). Cyclopentane, 1-acetyl-1,2 epoxy; 2-Octenal, (E); and Thymol were the most abundant chemical compounds occurred in the extract of *I. carnea* recording the area percentages 13.65, 12.21 and 5.79%, respectively to represent >30% of the total constituents (Table 6). Cyclopentane, 1-acetyl-1,2-epoxy- (syn. Heptadienoic acid) was previously identified in the extract of other related species of *Ipomoea* and possess considerable antiviral (Padmashree et al., 2018a) and antibacterial (Padmashree et al., 2018b) activities. Unfortunately, no available information regarding its nematicidal properties so far. However, such related compounds namely Trans-1,2-Diethyl cyclopentane and Cyclopentane, 1-methyl-2-propyh- that identified in the extract of *Azadirachta indica* found to possess nematicidal against the root-knot nematodes, *Meloidogyne* spp. (Haroon et al., 2018).

| Retention | 0 | Area | Molecular | Molecular |
|-----------------|--|-------|------------------------------------|-----------|
| time (min.) | Compound name | (%) | formula | Weight |
| 8.14 | DL-2-Aminoadipic acid | 2.85 | $C_6H_{11}NO_4$ | 161 |
| 8.20 | Valeric acid | 1.53 | $C_5H_{10}O_2$ | 102 |
| 9.99 | Cyclopentane, 1-acetyl-1,2 epoxy | 13.65 | $C_7 H_{10} O_2$ | 126 |
| 10.11 | 2-Octenal, (E) | 12.21 | $C_8H_{14}O$ | 126 |
| 11.89 | 5-Hydroxypipecolic acid | 2.11 | $C_6H_{11}NO_3$ | 145 |
| 12.87 | Phenylacetaldehyde | 1.43 | C_8H_8O | 120 |
| 14.66 | Thymol | 5.79 | $C_{10}H_{14}O$ | 150 |
| 16.02 | Methyl Cinnamate | 1.25 | $C_{10}H_{10}O_2$ | 162 |
| 16.95 | Ethanamine, 2 (2,6-dimethylphenoxy)-N-methyl. (syn. Methylephedrine) | 2.32 | C ₁₁ H ₁₇ NO | 179 |
| 17.73 | 9-Hexadecenoic acid, methyl ester, (Z)- | 2.48 | $C_{17}H_{32}O_2$ | 268 |
| 18.13 | Cyclohexyl methanesulfonate | 1.39 | $C_7H_{14}O_3S$ | 178 |
| 18.23 | Lauric acid | 1.62 | $C_{12}H_{24}O_2$ | 200 |
| 18.43 | Octanoic acid, 2-chlorophenyl ester | 0.90 | $C_{14}H_{19}ClO_2$ | 254 |
| 19.03 | 1-Methylpyrrolidine 2-carboxylic acid | 2.04 | $C_6H_{11}NO_2$ | 129 |
| 19.27 | 7-Hydroxyheptanoic acid | 5.18 | $C_7H_{14}O_3$ | 146 |
| 19.32 | Allyl acetate | 3.62 | $C_5H_8O_2$ | 100 |
| 19.71 | cis-5,8,11,14,17-Eicosapentaenoic acid | 0.60 | $C_{20}H_{30}O_2$ | 302 |
| 19.89 | 2,4-Dodecadienal, (E,E)- | 0.57 | $C_{12}H_{20}O$ | 180 |
| 19.97 | 9-Hexadecenoic acid | 2.85 | $C_{16}H_{30}O_2$ | 254 |
| 20.56 | 10,12-Octadecadiynoic acid | 1.51 | $C_{18}H_{28}O_2$ | 276 |
| 21.14 | Dodecanal | 2.82 | $C_{12}H_{24}O$ | 240 |
| 21.27 | Linolenic acid ethyl ester | 1.55 | $C_{20}H_{34}O_2$ | 306 |
| 24.00 | Linoleic acid | 3.80 | $C_{18}H_{32}O_2$ | 280 |
| 24.29 | Caryophyllene oxide | 2.43 | $C_{15}H_{24}O$ | 220 |
| 24.68 | Hexadecanoic acid, methyl ester (syn. Methyl palmitate) | 4.12 | $C_{17}H_{34}O_2$ | 270 |
| 25.49 | Undecanoic acid | 4.06 | $C_{11}H_{22}O_2$ | 186 |
| 26.58 | Tetradecanoic acid | 1.48 | $C_{14}H_{28}O_2$ | 228 |
| 27.29 | cis-11,14-Eicosadienoic acid methyl ester | 5.58 | $C_{21}H_{38}O_2$ | 322 |
| 27.81 | Methyl 10,11-tetradecadienoate | 0.82 | $C_{15}H_{26}O_2$ | 238 |
| 30.39 | Oleic Acid | 1.31 | $C_{18}H_{34}O_2$ | 282 |
| 31.38 | Hexadecanoic acid, 2-hydroxy-1-(hydroxymethyl) ethyl ester | 1.17 | $C_{19}H_{38}O_4$ | 330 |
| 31.65 | Diisooctyl phthalate | 0.45 | $C_{24}H_{38}O_4$ | 390 |
| 34.35 | 9-Octadecenoic acid, (2-phenyl-1,3-dioxolan4yl) methyl ester, cis | 1.75 | $C_{28}H_{44}O_4$ | 444 |
| Total identifie | • | 97.24 | | |

Table 6: GC-MS analysis of crude methanolic shoot extract of *Ipomoea carnea*.

On the other hand, methanolic shoot extract of *P. dioscoridis* was rich in different bioactive compounds. Totally, 36 phytochemical constituents (Fig. 4) were identified (Table 7). Ethanone, 1-(2-methylcyclopropyl)- (syn.2-Hexenal, (E)-), Cholestan-3-ol, 2-methylene-, (3á,5à)- (syn. Campesterol), cis-5,8,11,14,17-Eicosapentaenoic acid (syn. abietic acid), and Undecanoic acid were the most abundant chemical constituents recording the area percentages 21.00, 13.79, 12.34 and 5.61%, respectively to represent >50% of the total identified compounds. Results of the GC-MS analysis of *P. dioscoridis* extract in the present study agree with those provided by other authors (Ibrahim et al., 2017; Diab et al., 2021; Elgamal et al., 2021; Madboly et al., 2023).

Fortunately, nematicidal properties of the phytochemical constituents 2-Octenal, (E)-(Aissani, 2013), 2-Hexenal, (E)- (Lu et al., 2017), Thymol (Tsao and Yu, 2000; Lei et al., 2010; Nasiou & Giannakou, 2023), Lauric and Oleic acids (Zhang et al., 2012), Undecanoic acid (Cruz-Estrada et al., 2019), Dodecanal (Kim et al., 2008), Linoleic acid (Stadler et al., 1993),

| Retention | | Area | Molecular | Molecular |
|-------------|---|-------|--|-----------|
| time | Compound name | (%) | Formula | Weight |
| (min.) | | (70) | ronnuta | weight |
| 12.68 | Phenol, 4-ethenyl -acetate | 0.77 | $C_{10}H_{10}O_2$ | 162 |
| 14.58 | Phenylacetic acid | 1.00 | $C_8H_8O_2$ | 136 |
| 15.71 | 2,3,4,5,6-Pentahydroxy-hexanoic acid propylamide | 0.64 | $C_9H_{19}NO_6$ | 237 |
| 15.85 | Caryophyllene | 1.20 | $C_{15}H_{24}$ | 204 |
| 16.37 | Cyanoacetamide | 0.89 | $C_3H_4N_2O$ | 84 |
| 18.04 | 3-Nitrobenzyl alcohol | 2.74 | C ₇ H ₇ NO ₃ | 153 |
| 18.98 | 3-hydroxy-4-[(2-methyl-5-nitrophenyl)diazenyl]- <i>N</i> -phenylnaphthalene-2-carboxamide | 4.46 | $C_{24}H_{18}N_4O_4$ | 426 |
| 20.92 | Geraniol | 1.01 | $C_{15}H_{26}O$ | 222 |
| 21.44 | 1-Octadecyne | 1.03 | $C_{18}H_{34}$ | 250 |
| 22.01 | 9-Hexadecenoic acid (syn. Palmitoleic Acid) | 3.16 | $C_{16}H_{30}O_2$ | 254 |
| 22.07 | Cyclohexanone, 4-methyl- | 1.02 | $C_7H_{12}O$ | 112 |
| 22.15 | Pregnanolone | 3.64 | $C_{21}H_{34}O_2$ | 318 |
| 23.61 | Heptanophenone | 1.18 | $C_{13}H_{18}O$ | 190 |
| 23.67 | Caryophyllene oxide | 2.24 | $C_{15}H_{24}O$ | 220 |
| 24.08 | 2,5-Octadecadiynoic acid, methyl ester | 1.83 | $C_{19}H_{30}O_2$ | 290 |
| 24.44 | 2-Ethyl-5-oxohexyl phthalate | 0.90 | $C_{16}H_{20}O_5$ | 292 |
| 24.67 | 9-pentadecenoic acid | 2.05 | $C_{15}H_{28}O_2$ | 240 |
| 24.75 | Dibutyl phthalate | 0.91 | $C_{16}H_{22}O_4$ | 278 |
| 25.40 | Undecanoic Acid | 5.61 | $C_{11}H_{22}O_2$ | 186 |
| 27.39 | 9-Octadecenoic acid (Z), methyl ester | 0.47 | $C_{19}H_{36}O_2$ | 296 |
| 27.60 | 9-Hexadecenoic acid, methyl ester, (Z)- | 0.54 | $C_{17}H_{32}O_2$ | 268 |
| 28.08 | Linoleic acid | 0.71 | $C_{18}H_{32}O_2$ | 280 |
| 28.37 | Raffinose | 0.38 | $C_{18}H_{32}O_{16}$ | 504 |
| 29.64 | Cyclopropanedodecanoic acid, 2-octyl-, methyl ester | 0.58 | $C_{24}H_{46}O_2$ | 366 |
| 30.68 | 4-Butoxybiphenyl | 1.97 | $C_{16}H_{18}O$ | 226 |
| 31.09 | Linolenic acid ethyl ester | 2.17 | $C_{20}H_{34}O_2$ | 306 |
| 31.33 | Silane, dimethyl (2-naphthoxy) hexadecyloxy- | 1.14 | $C_{28}H_{46}O_2Si$ | 442 |
| 31.63 | Diisooctyl phthalate | 1.38 | $C_{24}H_{38}O_4$ | 390 |
| 32.57 | 2-Hexadecanol | 0.25 | $C_{16}H_{34}O$ | 242 |
| 32.84 | Farnesoic acid | 2.61 | $C_{15}H_{24}O_2$ | 236 |
| 33.28 | Ethanone, 1-(2-methylcyclopropyl)- (syn. 2-Hexenal, (E)-) | 21.0 | $C_6H_{10}O$ | 98 |
| 33.43 | cis-5,8,11,14,17-Eicosapentaenoic acid (syn. Abietic acid) | 12.34 | $C_{20}H_{30}O_2$ | 302 |
| 33.68 | Cholestan-3-ol, 2-methylene-, (3á,5à)- (syn. Campesterol) | 13.79 | $C_{28}H_{48}O$ | 400 |
| 33.83 | 4,9-Decadienoic acid, 2-nitro-, ethyl ester | 0.91 | $C_{12}H_{19}NO_4$ | 241 |
| 34.17 | Involucrin | 1.79 | C ₂₇ H ₃₈ O ₈ | 490 |
| 34.30 | 9-Octadecenoic acid, (2-phenyl-1,3-dioxolan-4-yl)methyl ester, cis- | 1.00 | $C_{28}H_{44}O_4$ | 444 |
| Total ident | | 99.31 | | |

Table 7: GCMS analysis of crude methanolic shoot extract of *Pluchea dioscoridis*.

Allyl acetate (Munakata et al., 1959), *Phenylacetaldehyde* (Aissani, 2013 and Wang et al., 2021), Methyl palmitate (Lu et al., 2020) and Caryophyllene oxide (Devrani et al., 2024) occurred in extracts of *I. carnea* and *P. dioscoridis* were reported in the literature.

Therefore, the nematicidal activity of *I. carnea* or *P. dioscoridis* extracts in this study is attributed to the above mentioned constituents either individually or in their combinations. However, Abietic acid found in *P. dioscoridis* extract has been reported as a nematode attractant (Ohri and Kaur, 2009).

In general, mode of nematicidal action of many plant extracts and their constituents was previously discussed by some authors. As several chemical nematicides act their nematicidal performance through inhibition of nematode acetylcholinesterase "AChE" (Ebone et al., 2019), the alkaloids, essential oils and other phytochemical constituents were also employed in *in vitro* AChE bioassays (Korayem et al., 1993; Ebadollahi et al., 2021; Coqueiro et al., 2023).

The current study introduced these weed extracts as promising natural alternatives to Oxamyl 24% SL hope to be potentially effective in *T. semipenetrans* management and environmentally safe in the future.

ACKNOWLEDGMENT

Thanks and appreciation to Mr. Moustafa Sourour (the owner of orange orchard at Rosetta province, Behera governorate) for hosting the current field study, and Mr. Khaled S. Hashesh (Department of Soil and Water Sciences, Faculty of Agriculture, Shatby, Alexandria University) for his kind cooperation in physical and chemical analysis of the experimental soil and water. Thanks are extended to Dr. Nehad I. Taktak (High Institute of Public Health, Alexandria University) for her efforts in the GCMS analysis of studied plant extracts.

REFERENCES

- Abbott, W.S. (1925). A method of computing the effectiveness of an insecticide. J. Econ. Entomol. 18 (2): 265–267.
- Abd-Elgawad, A.M.; Elshamy, A.I.; Elgorban, A.M.; Hassan, E.M.; Zaghloul, N.S.; Alamery, S.F.; El Gendy, A.G.; Elhindi, K.M. and EI-Amier, Y.A. (2022). Essential oil of *Ipomoea carnea*: chemical profile, chemometric analysis, free radical scavenging, and antibacterial activities. Sustainability 14 (15): 9504.
- Abd-Elgawad, M.M.M.; Koura, F.F.H.; Montasser, S.A. and Hammam, M.M.A. (2016). Distribution and losses of *Tylenchulus semipenetrans* in citrus orchards on reclaimed land in Egypt. Nematology 18 (10): 1141-1150.
- Abdullah, M.M.; Khan, A.; Albargi, H.B.; Ahmad, M.Z.; Ahmad, J.; Ahmad, F.; Akhtar, M.S.;
 Mohsin, N.; Ahmad, F.; Kamal, M.A.; Alqurashi, Y.E.; Lal, H. and Algethami, J.S. (2023). *Ipomoea carnea* associated phytochemicals and their *in silico* investigation towards *Meloidogyne incognita*. Acta Agric. Scand. Sect. B Soil Plant Sci. 73 (1): 74–87.
- Abobatta, W.F. (2019). Nutritional benefits of citrus fruits. Am. J. Biomed. Sci. Res. 3 (4): 303-306.
- Adsul, V.B.; Khatiwora, E.; Kulkarni, M.; Tambe, A.; Pawar, P. and Deshpande, N. (2009). GC-MS study of fatty acids, esters, alcohols from the leaves of *Ipomoea carnea*. Int. J. Pharm Tech Res. 1 (4): 1224-1226.
- Adsul, V.B.; Khatiwora, E.; Pawar, A.B.; Torane, R. and Deshpande, N. (2022). Insecticidal activity of aromatic bromo compound from *Ipomoea carnea*. Der Pharma Chemica 14 (4): 8-11.
- Aissani, N. (2013). Nematicidal, antimicrobial and acaricidal activity of plant secondary metabolites. Ph.D. Thesis, Department of Live and Environmental Sciences, Università degli Studi di Cagliari XXVI ciclo di corso di dottorato in Tossicologia, Cagliari, Italy. 134 p.
- Awaad, A.S.; El-Meligy, R.M.; Qenawy, S.A.; Atta, A.H. and Soliman, G.A. (2011). Antiinflammatory, antinociceptive and antipyretic effects of some desert plants. J. Saudi Chem. Soc. 15 (4): 367 – 373.
- Ayoub, S.M. (1980). Plant nematology, an agriculture training aid. Nema. Aid. Publications, Sacramento, California, USA. 195pp.

- Barker, K.R. (1985). Sampling nematode communities. In: An advanced treatise on *Meloidogyne*, Vol. II, Methodology. Barker, K.R., Carter, C.C. and Sasser, J.N. (Ed.), Graphics, North Carolina State Univ., Raleigh, USA, pp. 3-17.
- Chen, J. and Song, B. (2021). Natural nematicidal active compounds: Recent research progress and outlook. J. Integr. Agric. 20 (8): 2015–2031.
- Chitwood, D. J. (2002). Phytochemical based strategies for nematode control. Annu. Rev. Phytopathol. 40: 221-249.
- Coqueiro, A.; Fernandes, D.C.; Danuello, A.; Regasini, L.O.; Cardoso-Lopes, E.M.; Young, M.C.M.; Brandão Torres, L.M..; Campos, V.P.; Silva, D.H.S.; da Silva Bolzani, V.; and de Oliveira, D.F. (2023). Nematostatic activity of isoprenylated guanidine alkaloids from *Pterogyne nitens* and their interaction with acetylcholinesterase. Exp. Parasitol. 250: 108542.
- Cruz-Estrada, A.; Ruiz-Sánchez, E.; Cristóbal-Alejo, J.; González Coloma, A.; Andrés, M.F. and Gamboa-Angulo, M. (2019). Medium-chain fatty acids from *Eugenia winzerlingii* leaves causing insect settling deterrent, nematicidal, and phytotoxic effects. Molecules 24:1724.
- Desaeger, J.; Wram, C. and Zasada, I. (2020). New reduced-risk agricultural nematicidesrationale and review. J. Nematol. 52 (1), 1-16.
- Devrani, A.; Kumar, R.; Bargali, P.; Karakoti, H.; Mahawer, S.K.; Prakash, O.; Kumar, S.; Rawat, D.S. and Srivastava, R.M. (2024). Nematicidal and insecticidal activity of essential oils from *Artemisia scoparia* and *Centratherum punctatum* and their mixtures. Biochem. Syst. Ecol. 116: 104859.
- Dhembare, A.J. and Kakad, S.L. (2015). Evaluation of anthelmintic activity of *Ipomoea carnea* Jacq leaf extract. Der Pharmacia Lettre 7 (4):262-265.
- Diab, T.A.; Donia, T. and Saad-Allah, K.M. (2021). Characterization, antioxidant, and cytotoxic effects of some Egyptian wild plant extracts. Beni-Suef Univ. J. Basic Appl. Sci. 10 (1): p. 13.
- Ebadollahi, A.; Sendi, J.J.; Ziaee, M.; and Krutmuang, P. (2021). Acaricidal, insecticidal, and nematicidal efficiency of essential oils isolated from the *Satureja* Genus. Int. J. Environ. Res. Public Health 18 (11): 6050.
- Ebone, L.A.; Kovaleski, M. and Deuner, C.C. (2019). Nematicides: history, mode, and mechanism action. Plant Sci. Today 6 (2): 91-97.
- Elgamal, A.M.; Ahmed, R.F.; Abd-ElGawad, A.M.; El Gendy, A.G.; Elshamy, A.I. and Nassar,
 M.I. (2021). Chemical profiles, anticancer, and anti-aging activities of essential oils of *Pluchea dioscoridis* (L.) DC. and *Erigeron bonariensis* L. Plants 10: 667.
- El-Hamouly, M.M.A. and Ibrahim, M.T. (2003). GC/MS analysis of the volatile constituents of individual organs of *Conyza dioscoridis* (L.) Desf. growing in Egypt. Alex. J. Pharm. Sci. 17 (1): 75–80.
- Elhefni, M.A.; El-Rokh, A.R.; El-Rafey, H.H.; Tadros, L.K. and Taher, M.A. (2023). Phytochemical profiling and isolation of bioactive polyphenols from *Ipomoea carnea*. Egypt. J. Chem. 66 (12): 529 543.
- El-Nagdi, W.M.A. and Abd El Fattah, A.I. (2011). Controlling root-knot nematode, *Meloidogyne incognita* infecting sugar beet using some plant residues, a biofertilizer, compost and biocides. J. Plant Prot. Res. 51 (2): 107-112.
- El-Sherbiny, A. A. and El-Saedy, M. A. (2017). Potential use of powders of certain weed species as pre-planting organic soil amendments in the management of *Meloidogyne incognita* on tomato under field microplot conditions. Egypt. J. Agronematol. 16 (2): 127-142.

- Filho, A.C.P.; Ventura, M.V.A.; Castro, C.F.; Taques, A.S. and Alves, I. (2022). Phytochemistry and biological activities of the floral hydroethanolic extract of *Ipomoea carnea* Jacq. (Convolvulaceae). Braz. J. of Sci. 1 (2): 1-7.
- Finney, D.J. (1971). Probit analysis. 3rd edition. Cambridge University Press, UK. 303 pp.
- Haroon, S.A.; Hassan, B.A.A.; Hamad, F.M.I. and Rady, M.M. (2018). The efficiency of some natural alternatives in root-knot nematode control. Adv. Plants Agric. Res. 8 (4): 355– 362.
- Hooper, D.J.; Hallmann, J. and Subbotin, S.A. (2005). Methods for extraction, processing and detection of plant and soil nematodes. In: Plant Parasitic Nematodes in Subtropical and Tropical Agriculture, 2nd edn (ed. Luc M, Sikora R.A. and Bridge, J.), pp. 53–86. CAB International, Wallingford (GB).
- Ibrahim, A.A.M. and Ibrahim, I.K.A. (2000). Evaluation of non-chemical treatments in the control of *Meloidogyne incognita* on common bean. Pak. J. Nematol. 18 (1&2): 51-57.
- Ibrahim, R.S.; Seif El-Din, A.A.; Abou-El-Ela, M.A. and Metwally, A.M. (2017). GC-MS analysis and antioxidant activity of volatiles from *Pluchea dioscoridis* (L.) DC. Rec. Pharm. Biomedical Sci. 1 (2): 1-6.
- Jatala, P. (1975). Efficiency of potassium permanganate in differentiating between live and dead nematodes. Ann. Appl. Biol. 80 (1): 109-113.
- Javaid, A.; Khan, I.H.; Ferdosi, M.F.H.; Anwar, A. and Manzoor, M. (2023). Medically important compounds in *Ipomoea carnea* flowers. Pak. J. Weed Sci. Res. 29 (2): 115-121.
- Kamal, A.M.; Abdel Shakour, Z.T.; Abdel All, S.R.; Sleem, A.A. and Haggag, E.G. (2017). Phytochemical and biological investigation of *Ipomoea carnea* Jacq. grown in Egypt. Int. J. Pharmacogn. Phytochem. Res. 9 (2): 266-281.
- Kar, G.B.A.; Rout, S.K. and Mishra, D. (2018). Phytochemical screening and GC-MS analysis of methanol extract of the leaves of *Ipomoea carnea*. World J. Pharm. Res. 7 (13): 887-895.
- Karray A.; Alonazi, M.; Smaoui, S.; Michaud, P.; Soliman, D. and Bacha, A.B. (2020). Purification and biochemical characterization of a new protease inhibitor from *Conyza dioscoridis* with antimicrobial, antifungal and cytotoxic effects. Molecules 25 (22): 5452.
- Kim, J.; Seo, S.M.; Lee, S.G.; Shin, S.C. and Park, I.K. (2008). Nematicidal activity of plant essential oils and Components from Coriander (*Coriandrum sativum*), Oriental Sweetgum (*Liquidambar orientalis*), and valerian (*Valeriana wallichii*) essential oils against pine wood nematode (*Bursaphelenchus xylophilus*). J. Agric. Food Chem. 56 (16): 7316–7320.
- Korayem, A.M.; Hasabo, S.A.; and Ameen, H.H. (1993). Effects and mode of action of some plant extracts on certain parasitic nematodes. Nz. Pflanzenschutz, Schadlingskunde Umweltschtz, 66: 32-36.
- Kunal, V.; Singla, C.; Sharma, A. and Dhiman, A. (2021). An update on phytochemistry and therapeutic properties of *Ipomoea carnea*. J. Pharmacogn. Phytochem. 10 (1): 01-06.
- Lei, J.; Leser, M. and Enan, E. (2010). Nematicidal activity of two monoterpenoids and SER-2 tyramine receptor of *Caenorhabditis elegans*. Biochem. Pharmacol. 79 (7): 1062-1071.
- Lu, H.; Xu, S.; Zhang, W.; Xu, C.; Li, B.; Zhang, D.; Mu, W. and Liu, F. (2017). Nematicidal activity of *trans*-2-Hexenal against southern root-knot nematode (*Meloidogyne incognita*) on tomato plants. J. Agric. Food Chem. 65 (3): 544–550.
- Lu, Q.; Liu, T.; Wang, N.; Dou, Z.; Wang, K. and Zuo, Y. (2020). Nematicidal effect of methyl palmitate and methyl stearate against *Meloidogyne incognita* in bananas. J. Agric. Food Chem. 68 (24): 6502–6510.
- Madboly, W.S.; Saleh, H.A.; El-Khawas, S.A.; Hassanin, R.; Marzouk, M. and Hussein, S.R. (2023). Chemical composition of *Pluchea dioscoridis* (L.) DC. essential oils from

different natural habitats with their anticancer and antimicrobial potential. Egypt. J. Chem. 66 (4): 425 - 433.

- Mansour, N. A.; El-Dafrawi, M.E.; Tappozada, A. and Zeid, M.I. (1966). Toxicological studies on the Egyptian cotton leaf worm, *Proedenia litura*. VI. Potentiation and antagonism of organophosphorus and carbamate insecticides. J. Econ. Entomol. 59 (2): 307-311.
- Mulla, M.S.; Norland L.; Fanara D.M.; Darwazeh H.A. and McKean D.W. (1971). Control of Chironomid midges in recreational lakes. J. Econ. Entomol. 64: 300-307.
- Munakata, K.; Harada, A. and Nishizawa, T. (1959). Nematocidal activities of halogenoalkylcarboxylic acid esters. Bull. Agric. Chem. Soc. Japan 23 (6): 457-459.
- Mwamula, A.O.; Kabir, M.F. and Lee, D.W. (2022). A Review of the potency of plant extracts and compounds from key families as an alternative to synthetic nematicides: History, efficacy, and current developments. Plant Pathol. J. 38(2): 53-77.
- Nasiou, E. and Giannakou, I.O. (2023). Nematicidal Potential of Thymol against *Meloidogyne javanica* (Treub) Chitwood. Plants 12 (9): 1851 (12 p.).
- Nassar, M.I.; Taha, M.T.; Mead, H.M.I. and Salama, M.G.M. (2018). Evaluation of *Ipomoea carnea* (Jacq.) extracts and chlorpyrifos insecticide against the cotton leafworms, *Spodoptera littoralis* (Boisd.). New Trends and Issues Proceedings on Humanities and Social Sciences 5 (4): 1–11.
- Nusrat, F.; Rahman, M.M.; Asaduzzaman, K. and Junjiang, F.U. (2014). A review on *Ipomoea carnea*: pharmacology, toxicology and phytochemistry. J. Complement. Integr. Med. 11 (2): 55-62.
- Ohri, P. and Kaur, P.S. (2009). Effect of terpenoids on nematodes: A review. J. Environ. Res. Develop. 4 (1): 171–178.
- Oostenbrink, M. (1966). Major characteristics of the relation between nematodes and plants. Mededelingen van Landlouwhogesch, Wageningen, The Netherlands. 46.
- Opiyo, S.A. (2023). A review of chemical compounds and bioactivity of *Conyza* species. IOSR J. App. Chem. 16 (6): 36-48.
- Padmashree, M.S.; Roopa, B.; Ashwathanarayana, R. and Raja Naika. (2018b). Antibacterial properties of *Ipomoea staphylina* Roem & Schult. plant extracts with comparing its preliminary qualitative phytochemical and quantitative GC-MS analysis. Trop. Plant Res. 5 (3): 349–369.
- Padmashree, M.S.; Ashwathanarayana, R.; Raja Naika and Roopa, B. (2018a). Antioxidant, cytotoxic and nutritive properties of *Ipomoea staphylina* Roem & Schult. plant extracts with preliminary phytochemical and GCMS analysis. Asian J. Pharm. Pharmacol. 4 (4): 473-492.
- Renčo, M.; Sasanelli, N. and Maistrello, L. (2014). Plants as natural sources of nematicides. p. 115–141. In: "Nematodes: Comparative Genomics, Disease Management and Ecological Importance. Chapter: Plants as Natural Sources of Nematicides" (Lee M. Davis, ed.). NOVA Science publisher, New York, 120 pp.
- Richer, D.L. (1987). Synergism: a patent point of view. Pesticide Science 19 (4): 309 315.
- Sadek, M.A.L. (2015). Impact of the invasive *Ipomoea carnea* Jacq. on plant diversity along the canal and drain banks of Nile Delta, Egypt. Catrina 11 (1): 33-40.
- SAS, (1997). SAS/STAT User's Guide: Statistics, Version 6.12. SAS Institute Inc. Cary, NC., USA.
- Shaltout, K.H; Al-Sodany, Y.M and Eid, E.M. (2006). The biology of Egyptian woody perennials 2. *Ipomea carnea* Jacq. Assiut Univ. Bull. Environ. Res. 9 (1): 75-91.
- Snedecor, G.W. and Cochran, W.G. (1990). Statistical Methods, 7th ed. The Iowa State University Press, Ames, 593 p.
- Southey, J.F. (1970). Laboratory methods for work with plant and soil nematodes. Ministry of Agriculture, Fishers and Food. Technical Bulletin, 2: 5th ed., 148 pp.

- Stadler, M.; Anke, H. and Sterner, O. (1993). Linoleic acid the nematicidal principle of several nematophagous fungi and its production in trap-forming submerged cultures. Arch. Microbiol. 160 (5): 401-405.
- Täckholm, V. (1974). Students' flora of Egypt. 2nd ed., Cairo University Publishing, Beirut, 888 p.
- Tsao, R. and Yu, Q. (2000). Nematicidal activity of monoterpenoid compounds against economically important nematodes in agriculture. J. Essent. Oil Res. 12 (3): 350–354.
- USDA (2024). Top Producing Countries. Orange Production 2023/2024. https://fas.usda.gov/data/production/commodity/0571120.
- Vats, V.; I.M. Kunal; A.D. Bala; Dhiman, S. and Singla, C. (2020). Prediction of anti-viral activity of *Ipomoea carnea*. Annals of R.S.C.B. 24 (2): 538 544.
- Wang, X.; Shi, W.; Wang, J.; Gao, Z.; Li, S.; Wang, N. and Shi, Q. (2021). Control of southern root-knot nematodes on tomato and regulation of soil bacterial community by biofumigation with *Zanthoxylum bungeanum* seed. Hortic. Plant J. 7 (1): 49–58.
- Wiratno, D.T.; Taniwiryono, D.; Van den Berg, H.; Riksen, J.A.G.; Rietjens, I.M.C.M.; Djiwanti, S.R.; Kammenga, J.E. and Murk, A.J. (2009). Nematicidal activity of plant extracts against the root-knot nematode, *Meloidogyne incognita*. Open Nat. Prod. J. 2 (1): 77-85.
- Zain, M.E.; Awaad, A.S.; Al-Outhman, M.R. and El-Meligy, R.M. (2012). Antimicrobial activities of Saudi Arabian desert plants. Phytopharmacology 2 (1):106–113.
- Zalabani S.M.; M.H. Hetta and A.S. Ismail. (2013). Anti-inflammatory and antimicrobial activity of the different *Conyza dioscoridis* L. Desf. organs. Biosafety 2 (1): 106.
- Zhang, W.P.; Ruan, W.B.; Deng, Y.Y. and Gao, Y.B. (2012). Potential antagonistic effects of nine natural fatty acids against *Meloidogyne incognita*. J. Agric. Food Chem. 60 (46): 11631-11637.

الملخص العربى

الفعالية الإبادية للنيماتودا لمستخلصات حشائش الآيبوميا والبرنوف وإمكانية استخدامهما في مكافحة نيماتودا التدهور البطيء في الموالح على أشجار البرتقال أبو سُرّة

عمرو على الشربيني

قسم بحوث النيماتودا - معهد بحوث أمراض النباتات - مركز البحوث الزراعية محطة بحوث وقاية النباتات - معمل الوقاية المتكاملة - الصبحية - الإسكندرية

تمت دراسة الفعالية الإبادية للنيماتودا للمستخلصات الميثانولية الخام للمجاميع الخضرية للحشائش المُعمَّرَة (الآيبوميا والبرنوف) عند تركيزات ١٠٠، ٢٥٠، ٢٥٠، ٢٠٠، ٢٠٠، ماليجرام / لتر ضد يرقات الطور الثاني لنيماتودا التدهور البطيء في الموالح تحت ظروف المعمل. أظهرت النتائج أن جميع التركيزات المدروسة قد تسببت في موت اليرقات بنسب معنوية تراوحت من ١٣٨٢ إلى ١٠٠% ، مقارنة بمعاملتي الشاهد والبلائك، وقد زادت نسبة موت اليرقات اليرقات بلسب معنوية تراوحت من ١٣٨٢ إلى ١٠٠% ، مقارنة بمعاملتي الشاهد والبلائك، وقد زادت نسبة موت اليرقات اليرقات المعمل. أظهرت النتائج أن جميع التركيزات المدروسة قد تسببت في موت اليرقات بنسب معنوية تراوحت من ١٣٨٢ إلى ١٠٠% ، مقارنة بمعاملتي الشاهد والبلائك، وقد زادت نسبة موت اليرقات اليرقات للريوات المختبرة . وقد تبين أن مستخلص البرنوف كان أقوى معنوياً من مستخلص الآيبوميا ، حيث أن التركيز القاتل لـ ٥٠% من اليرقات لكلا المستخلصين قد بلغ ٢٤٩ ، ٢٤٥ ميليجرام/لتر ، على الترتيب. أظهرت نتائج تحليل المكونات الكيميائية للمستخلصات تحت الدراسة بتقنية كروماتو غرافيا الغاز - مطياف الكتلة وجود عدد من المكونات الكيميائية بلغ ٣٣ مركب، و ٣٣ مركب لمستخلص الآيبوميا و البرنوف على الترتيب وقد كانت كل من المكونات الكيميائية المستخلصات تحت الدراسة بتقنية كروماتو غرافيا الغاز - مطياف الكتلة وجود عدد من المكونات الكيميائية بلغ ٣٣ مركب، و ٣٣ مركب لمستخلص الآيبوميا و البرنوف على الترتيب وقد كانت كل من المركبات الكيميائية المستخلصات الكيميائية بلغ ٣٣ مركب، و ٣٦ مركب لمستخلص الآيبوميا و البرنوف على الترتيب وقد كانت كل من المركبات الكيميائية المعربينية بلغ ٣٣ مركب، و ٣٦ مركب لمستخلص الآيبوميا و البرنوف على الترتيب وقد كانت كل من المركبات الكيميائية الكيميائية بلغ ٣٣ مركب، و ٣٦ مركب لمستخلص الآيبوميا و البرنوف على الترتيب وقد كانت كل من المركبات الكيميائية الأيبوميا، بينما كانت كل من المركبات -(يوريا الكيميائية المركبات و المركبات مركبات الكيميائية المريوان ورميا، بينما كانت كل من المركبات -(وربولو حال ورماي و دنه -5,8,11,14,17 المركبات الكربات -(مرمي مستخلص البرنوف.

أجريت تجربتين حقليتين في إحدى بساتين البرتقال أبو سُرّة في مركز رشيد – محافظة البحيرة خلال موسمين زراعيين متتاليين (مارس – سبتمبر لعامي ٢٠٢٣ ، ٢٠٢٤م)، لدراسة كفاءة التطبيق الحقلي لتلك المستخلصات عند التركيز القاتل لـ ٩٥% من اليرقات (١٦٣٧ ، ١٣٤٠ ميلليجرام/لتر لكل من الآيبوميا والبرنوف على الترتيب) وكذا مخلوطهما معاً عند أنصاف قيم التركيز القاتل لـ ٩٥% من اليرقات (٢٠٨ ، ٢٠٠ ميلليجرام/لتر لكل منهما على التوالي). وقد أظهرت النتائج أن جميع المعاملات قد حققت خفض معنوي كبير في كل من الاثنية العددية النهائية للنيماتودا تراوحت بين ٢٩.٠٣ – ٢٩.٨٨ للموسم الأول و ٢٥.٢٤ – ٢٠٨٠% للموسم الثاني ، مقارنة مع معاملتي الشاهد والبلانك. ومن ناحية أخرى أدت المعاملة بمبيد النيماتودا الكيميائي أوكساميل ٢٤ من عند الجرعة الموصى بها ٣ لتر/الفدان (معاملة على المقارنة) إلى نسبة خفض معنوي في الكثافة العددية الموصى بها ٣ لتر/الفدان (معاملة على المقارنة) إلى نسبة خفض معنوي في الكثافة العددية النيماتودا تراوحت على المقارنة) إلى نسبة حفض معنوي في الكثافة العددية النهائية للنيماتودا الكيميائي قل معاملة العدان (معاملة عن

جدير بالذكر أن مخلوط كلا المستخلصين معاً قد حقق قيمة عامل السُمية (Co-toxicity factor) بلغت -١٠,٢ ، -١١,٨٧ في كل من الموسم الأول والثاني على الترتيب ، الأمر الذي يشير إلى أن للمستخلصين تأثير إضافي لبعضهما البعض، كما أن المعاملة الحقلية بكل من المستخلصين بمفر دهما وبمخلوطهما معاً قد حققوا كفاءة إبادية للنيماتودا تراوحت بين ٩٣,٣ - ١٠٣,٣% من كفاءة مبيد الأوكساميل ٢٤% ، وهذه تعتبر نتائج واعدة لإعتبار تلك المستخلصات بدائل طبيعية لمبيد الأوكساميل ٢٤% يُرجَى أن تكون آمنة على البيئة في المستقبل.